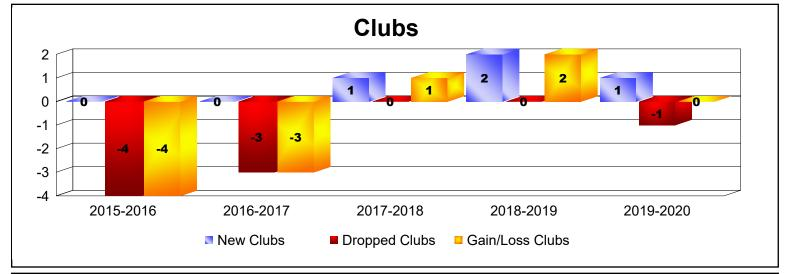
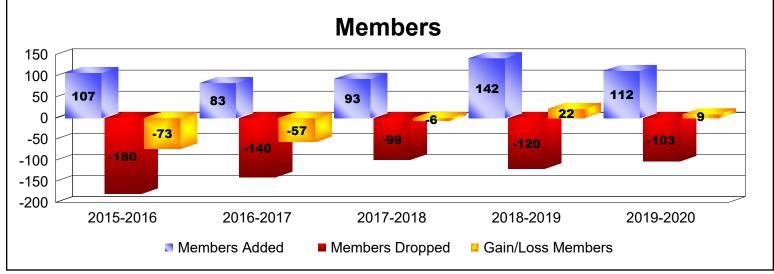
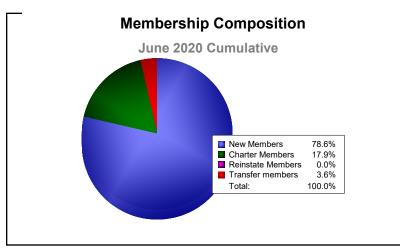
District 116 A

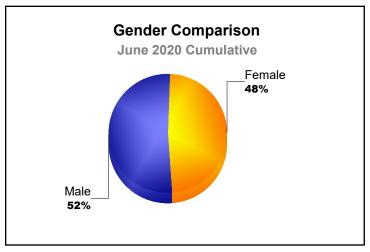
As of June 2020 Cumulative

Year	New Clubs	Dropped Clubs	Gain/ Loss Clubs	New Members	Charter Members	Reinstate Members	Transfer Members	Total Member Added	Total Members Dropped	Gain/ Loss Members
2015-2016	0	-4	-4	92	2	2	11	107	-180	-73
2016-2017	0	-3	-3	77	0	3	3	83	-140	-57
2017-2018	1	0	1	69	20	1	3	93	-99	-6
2018-2019	2	0	2	73	60	7	2	142	-120	22
2019-2020	1	-1	0	88	20	0	4	112	-103	9
Average	1	-2	-1	80	20	3	5	107	-128	-21









MBR0065 Page 1 of 1 7/7/2020 3:47:02AM